

HEAVY DUTY DESIGNER TILES

Size: 300x300 MM

THICKNESS: 11 MM




SOLID Series






SOLID AQUA






SOLID GRIS






SOLID COTTO






SOLID CEMENTO






SOLID BROWN






SOLID BEIGE





GEO BEIGE





GEO GRIS

